

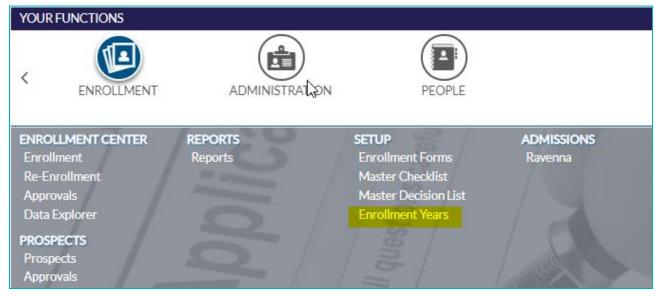


Contract HTML ID Fields

Contract HTML ID Fields

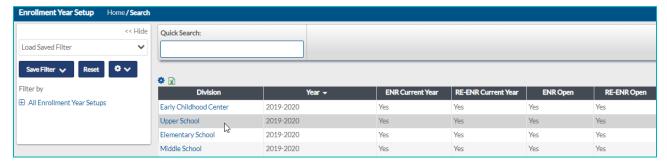
HTML IDs allow a school to repurpose a contract template in multiple divisions. It is important to know that the contracts use unique IDs to pull the proper field. If you change a date for a specific ID that change will be reflected in all contracts that use that specific ID.

- Enrollment | Setup menu
 - Select Enrollment Years



Contract HTML fields are unique for each audience: Enrollment and Re-Enrollment. Custom HTML and Custom Text will be the same across all divisions (if applicable) for their respective audiences.

Select a division

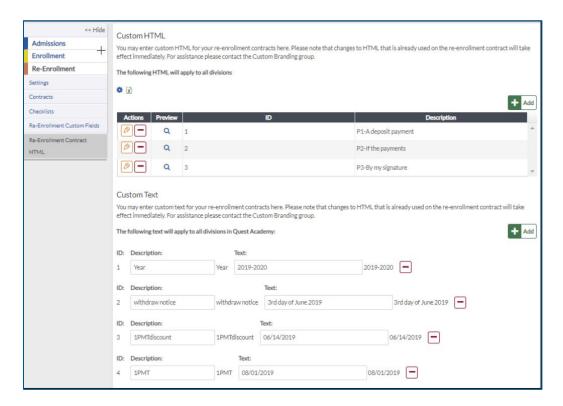


From Re-Enrollment Section

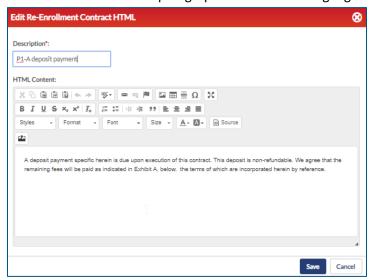
• Select Re-Enrollment Contract HTML



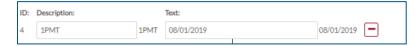
- Toggle Editing button ON
- EDITING ON
- There are two sections: Custom HTML and Custom Text



• Custom HTML is used for paragraphs that contain language that is expected to change each year.



• Custom Text is used for smaller text blocks that change annually (i.e. Dates).



Reminder: to see the results of an updated "Text:" field a contract must be republished

Example: a contract uses ID #4 to store the date for a payment due date. You generate a contract on 07-28-2019 and want to modify the date from 08-01-2019 to 09-01-2019.

- Any published contracts that have not been submitted will retain 08-01-2019 date
- To see 09-01-2019 date you need to publish a new contract